

Wordpress Plugin
Nimbus-Key ID Registration
Instructions



Nimbus-Key ID Plugin No Passwords



5 Admins **FREE** for 30 Days!





# Start Your Nimbus-Key Plugin Setup

1

Register Nimbus-Key ID Step2
<a href="https://nimbus-t.com/instructions">https://nimbus-t.com/instructions</a>

2

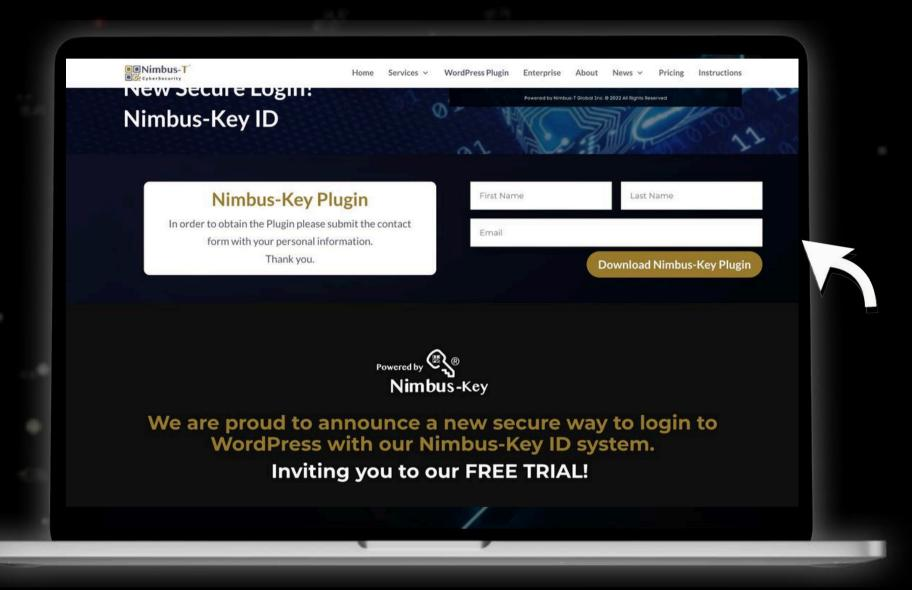
Download Plugin Step4
<a href="https://nimbus-t.com/instructions">https://nimbus-t.com/instructions</a>







# Go here to Download Plugin <a href="https://nimbus-t.com/wordpress-plugin">https://nimbus-t.com/wordpress-plugin</a>



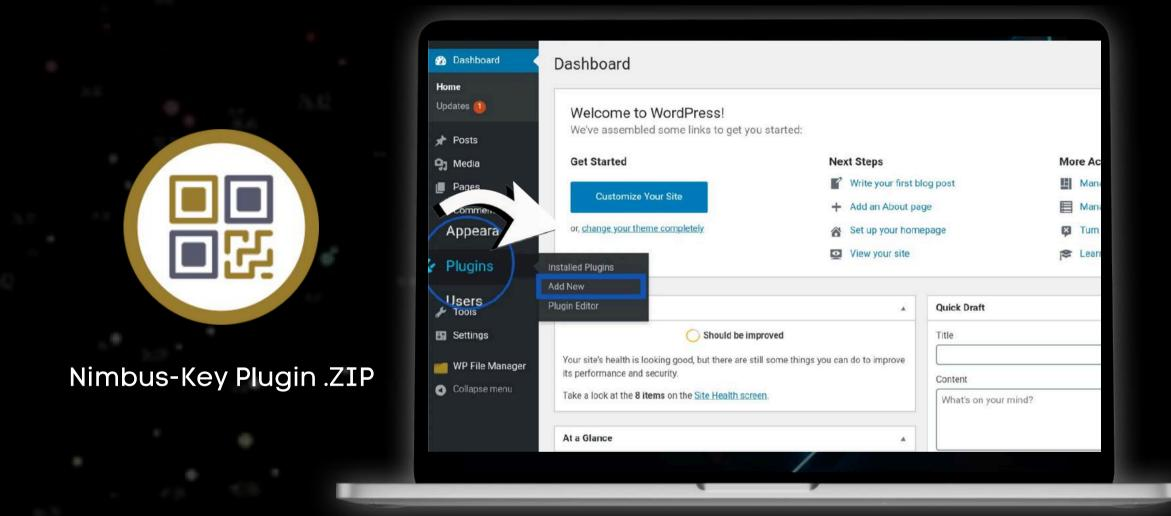
Fill out the form to securely download the Nimbus-Key ID plugin for Wordpress.





#### Go to your company wordpress login

Example: https://website.com/custom-login



In your Wordpress dashboard Select "Plugins" and "Add New" and upload the .ZIP plugin file that you downloaded on the nimbus-t.com page.





Installing plugin from uploaded file: PluginWP-Nimbus-Key (1).zip

Unpacking the package...

Installing the plugin...

Plugin installed successfully.

Activate Plugin

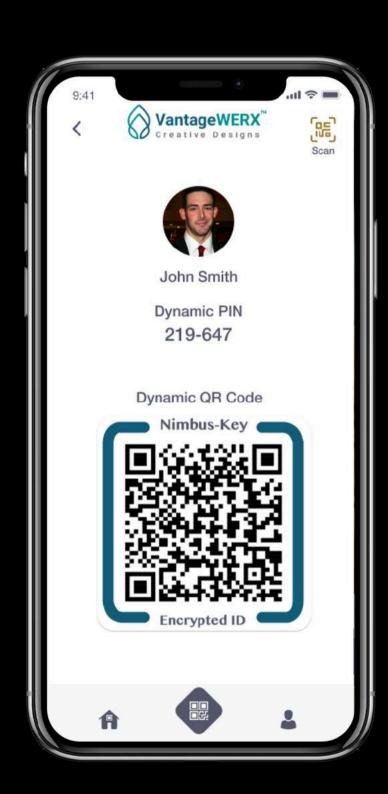
Go to Plugin Installer

Click on the "Activate Plugin" button.



### Next Login to your mobile app





Setup your company account on your Nimbus-Key ID setup.

In the mobile app select: Your Company Nimbus-Key ID login credentials.

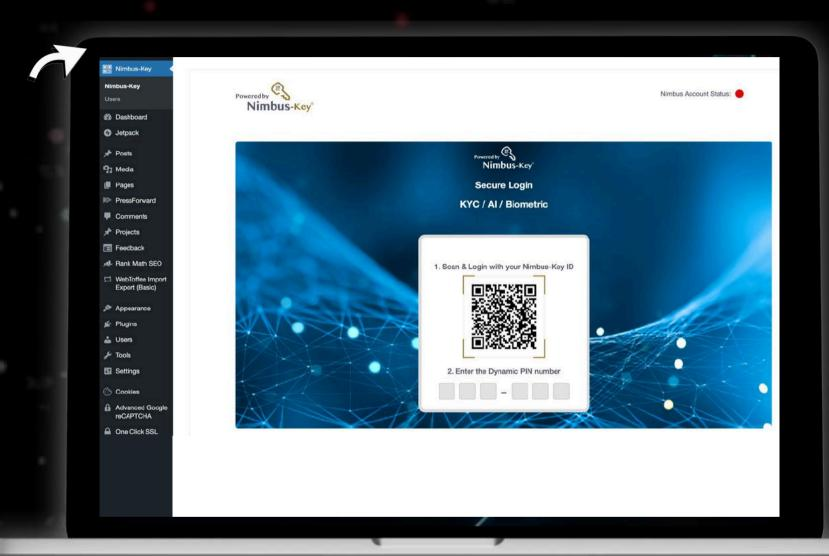
Dynamic Encrypted MFA in QRcode & PIN are the new login keys. No Passwords.

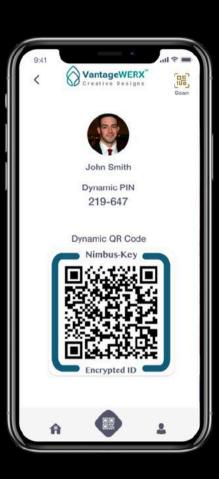


# Admin Authorization for SAML2 Connection



Nimbus-Key Plugin





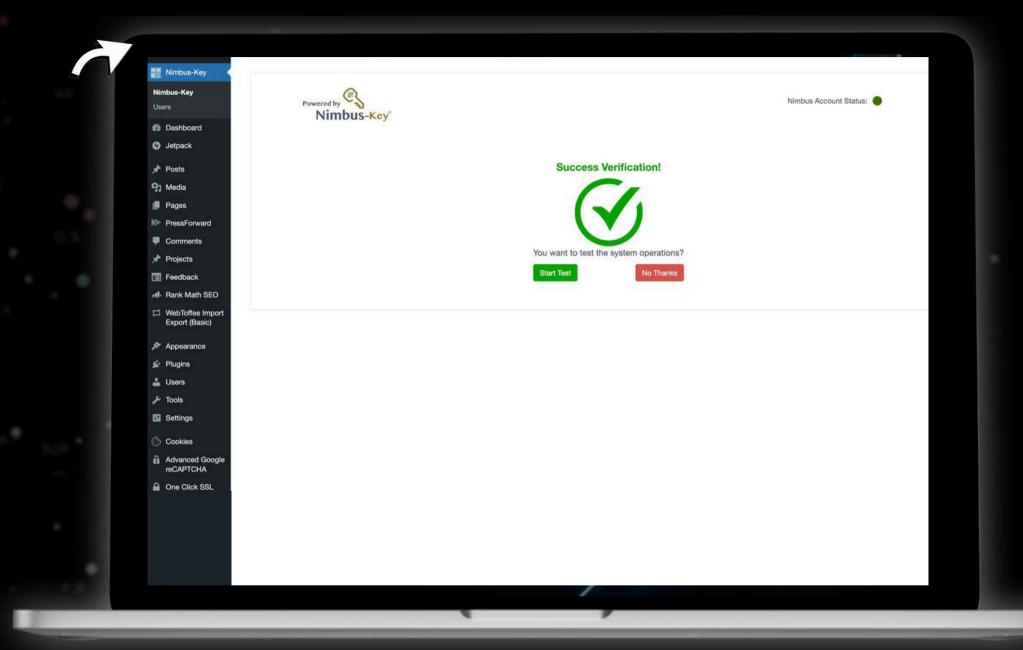
The Company Admin will authorize a secure SAML2 connection with your Wordpress website. Scan the Nimbus-Key ID QRcode and enter the dynamic PIN code.

This will authorize the secure backend connetion.



# **SAML2** Connection Verified





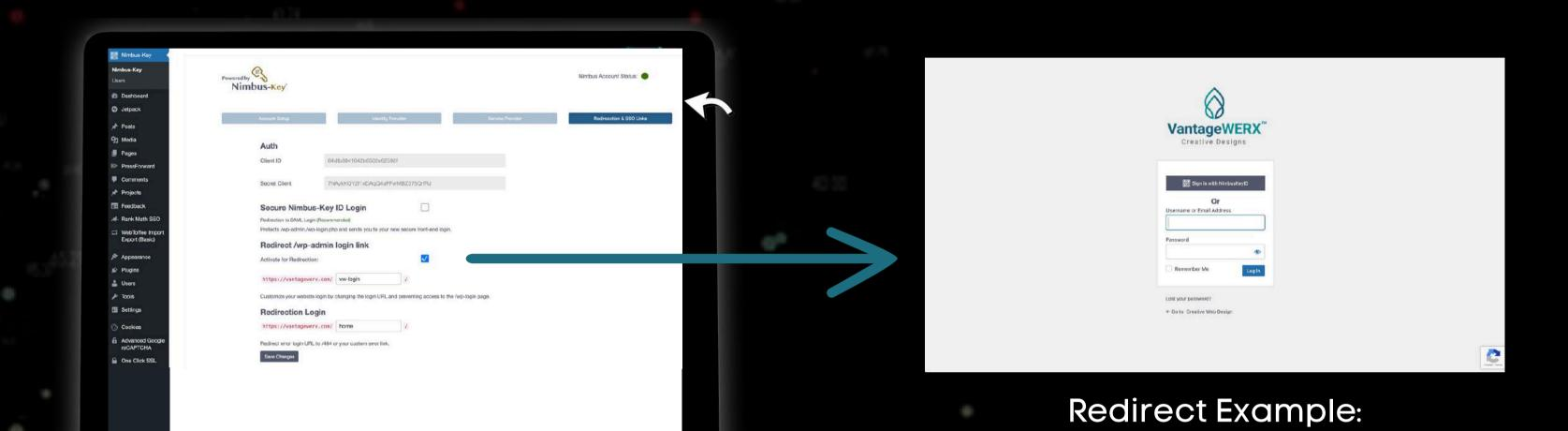
The SAML2 connection to your WP website is now verified and securely connected.



# Redirecting Login



https://website.com/custom-login



Admin now has 2 options on login logistics.

- 1. Redirect custom login. Password Login.
- 2. Only Nimbus-Key Login. No Passwords.



# Test your new secure login.





Secure Nimbus-Key ID Login https://website.com/custom-login

Congratulations you have now secure your Wordpress website login.

Proceed to testing the secure login.

Thank you!



### You are now ready.





5 Admins **FREE** for 30 Days!



Your Nimbus-Key ID on your phone will provide the dynamically encrypted keys for secure login.

The most advance secure identity solution!









Protecting enterprise logins with Nimbus-Key ID. Visit our website and get started today.

Contact Us: info@nimbus-t.com

Website: Nimbus-T.com